

DAU SINGLE SURFACE

D92126R9-

base number

Finish Options

1.To build a product code in our configurator select the specify button on the base model # product page

2. To build a manual product code on this datasheet choose from the options listed below in blue font and add the suffix to the base model #

GENERAL

Series: Dau	
Subseries: Dau Single	
Brand: Milan	
Division: Design	
Mounting Type: Surface	
Mounting Location: Ceiling	
Subcategory: Downlight	

Mounting Location: Ceiling Subcategory: Downlight PHYSICAL Shape: Cube Length (mm): 80 Length (in): 3 ½ Width (mm): 80 Width (in): 3 ½ Height (mm): 91 Height (in): 3 ½ Light Distribution: Direct Fixture Finish: BAL / MWL / BSL Fixture Material: Extruded Aluminum	
PHYSICAL Shape: Cube Length (mm): 80 Length (in): 3 ½ Width (mm): 80 Width (in): 3 ½ Height (mm): 91 Height (in): 3 ¾ Light Distribution: Direct Fixture Finish: BAL / MWL / BSL Fixture Material: Extruded Aluminum	Mounting Location: Ceiling
Shape: Cube Length (mm): 80 Length (in): 3 ½ Width (mm): 80 Width (in): 3 ½ Height (mm): 91 Height (in): 3 ¾ Light Distribution: Direct Fixture Finish: BAL / MWL / BSL Fixture Material: Extruded Aluminum	Subcategory: Downlight
Length (mm): 80 Length (in): 3 ½ Width (mm): 80 Width (in): 3 ½ Height (mm): 91 Height (in): 3 ½ Light Distribution: Direct Fixture Finish: BAL / MWL / BSL Fixture Material: Extruded Aluminum	PHYSICAL
Length (in): 3 ½ Width (mm): 80 Width (in): 3 ½ Height (mm): 91 Height (in): 3 ½ Light Distribution: Direct Fixture Finish: BAL / MWL / BSL Fixture Material: Extruded Aluminum	Shape: Cube
Width (mm): 80 Width (in): 3 ½ Height (mm): 91 Height (in): 3 ½ Light Distribution: Direct Fixture Finish: BAL / MWL / BSL Fixture Material: Extruded Aluminum	Length (mm): 80
Width (in): 3 ½ Height (mm): 91 Height (in): 3 ½ Light Distribution: Direct Fixture Finish: BAL / MWL / BSL Fixture Material: Extruded Aluminum	Length (in): 3 1/8
Height (mm): 91 Height (in): 3 %15 Light Distribution: Direct Fixture Finish: BAL / MWL / BSL Fixture Material: Extruded Aluminum	Width (mm): 80
Height (in): 3 % Light Distribution: Direct Fixture Finish: BAL / MWL / BSL Fixture Material: Extruded Aluminum	Width (in): 3 $\frac{1}{8}$
Light Distribution: Direct Fixture Finish: BAL / MWL / BSL Fixture Material: Extruded Aluminum	Height (mm): 91
Fixture Finish: BAL / MWL / BSL Fixture Material: Extruded Aluminum	Height (in): 3 ⁹ / ₁₆
Fixture Material: Extruded Aluminum	Light Distribution: Direct
	Fixture Finish: BAL / MWL / BSL
FIFCTPICAL	Fixture Material: Extruded Aluminum
	FIECTRICAL

ELECTRICAL

LLL G I KI G / L
Lamp Type: LED
Input Wattage (W): 10
Total Output Wattage (W): 9.3
Dimming: Tri-Mode (Non-Dimming and Phase Dimming (120Vac only) and 0-10V Dimming)
Driver Included: No
Driver Location: Remote
Driver Type: Constant Current
Input Voltage (V): 120 - 277
Constant Current (MA): 350

LED

Number of LEDs: 1	
Color Temperature (°K): 3000	
Max. Delivered Lumen (lm): 956	
CRI: >90 CRI	
Lamp Life (hrs): 50000	

OPTICAL

RATINGS AND CERTIFICATIONS

Certified By: Certified for North American Standards IP rating: IP20

PROJECT	
ТҮРЕ	
SPECIFIER	
QUANTITY	
DATE	



80mm 3 1/8"

80mm 3 1/8"

108mm 41/4" 108mm 414"

J-Box cover plate included

80mm 3 1/8"

91mm 3 ^{9/16}"



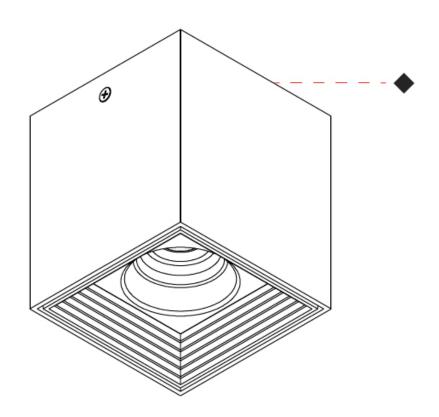




DAU SINGLE SURFACE

D92126R9-

PROJECT	
TYPE	_
SPECIFIER	_
QUANTITY	_
DATE	_







DAU SINGLE ADJUSTABLE SURFACE

D92188R9-

base number

Options

1.To build a product code in our configurator select the specify button on the base model # product page

2. To build a manual product code on this datasheet choose from the options listed below in blue font and add the suffix to the base model #

GENERAL

Series: Dau	
Subseries: Dau Single Adjustable	
Brand: Milan	
Division: Design	
Mounting Type: Surface	
Subcategory: Spots	

Mounting Type: Surface
Subcategory: Spots
PHYSICAL
Shape: Cube
Length (mm): 80
Length (in): 3 1/8
Width (mm): 80
Width (in): 3 1/8
Height (mm): 86
Height (in): 3 ³ / ₈
Max. Overall Height (mm): 164
Max. Overall Height (in): 6 $\frac{7}{16}$
Light Distribution: Adjustable / Direct
Fixture Finish: BAL / MWL / BSL
Fixture Material: Extruded Aluminum

Fixture Material: Extruded Aluminum
ELECTRICAL
Lamp Type: LED
Input Wattage (W): 10
Total Output Wattage (W): 9.3
Dimming: Tri-Mode (Non-Dimming and Phase Dimming (120Vac only) and 0-10V Dimming)
Driver Included: No
Driver Location: Remote
Driver Type: Constant Current - 120 / 277Vac
Driver Class: Class 2
Input Voltage (V): 120 - 277
Constant Current (MA): 350
LED
Number of LEDs: 1
Color Temperature (°K): 3000
Max. Delivered Lumen (lm): 956
CRI: >90 CRI
Lamp Life (hrs): 50000
OPTICAL

Optic°: 50

Adjustability: Rotational 300°; Tilt 90°

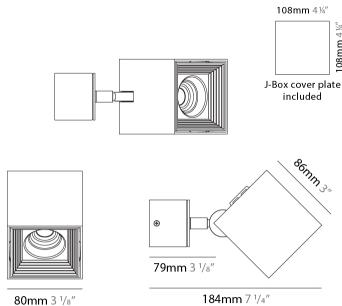
RATINGS AND CERTIFICATIONS

Certified By: Certified for North American Standards

IP rating: IP20







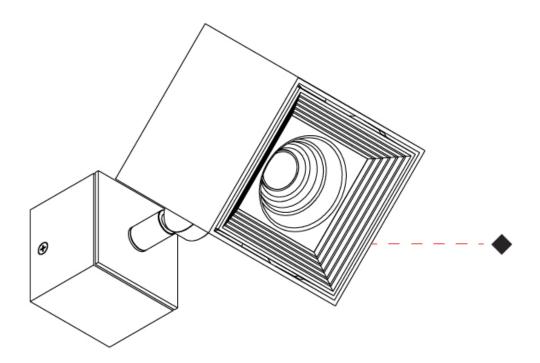




DAU SINGLE ADJUSTABLE SURFACE

D92188R9-

PROJECT
ТҮРЕ
SPECIFIER
QUANTITY
DATE







DAU

PROJECT			
TYPE			
SPECIFIER			
QUANTITY			
DATE			

Fixture Finish







Digital: Not all screens are calibrated the same, and therefore, colors will appear differently between screens. **Physical:** When texture is involved, there will be variations in color, character and tone within a product series and between product families.





DAU

LEGEND

\downarrow	floor-mounted	¥	pivotable	*	special LED (upon request) RGB, RGBW, tunable, gold+, meat+, art+, fashion+
ラ	wall and ceiling: recessed and surface mounted	S	rotating	0	warm dim / natural dimming LED
1	ceiling-mounted and wall-mounted	Œ	illuminate tilted	0	rechargeable battery powered
\rightarrow	wall-mounted	I	color of suspension cable	ill neo	fixture with natural vivid LED (upon request)
Y	omni-directional light distribution	1	length of suspension cable	CRI	color rendering index
Ä	direct light distribution		reflector degree selection	(K)	color temperature
X	direct/indirect light distribution	s s	super spot	(M)	lumen (luminous flux)
Y	indirect light distribution	*	lens	₩	efficacy (lumens per watt)
	asymmetric light distribution	8	lens pack	UGR	Unified Glare Rating (UGR) range from 5-40
A	aura light distribution	0	shine ring	*	marine grade (AISI 316 stainless steel)
R	round wall or ceiling cut-out	0	integrated shine ring with diffuser	30	walk on
Z)	square wall or ceiling cut-out		free individual colors 01-29	②	drive on
4	the supplied jig specifies the cutout dimensions	ē	individual colors: 00 (free of charge), 01-25 (extra charge)	DSC	Dark Sky Compliance
G +.→	minimum distance (meters) lamp - object	♦	luminaire part to be colored (F1)	Ġ	Americans with Disabilities Act (less than 4" off the wall located between 27"-84" from floor)
$\hat{\pm}$	recessed depth		luminaire part to be colored (F2)		lamp protected against explosion
	ceiling thickness in mm		luminaire part to be colored (F3)		blown glass using traditional methods by master glass blower
1	ceiling thickness selection		luminaire part to be colored (F4)	()	acoustic material
	dimmable DP (phase), DV (0-10V), DD (dali), DS (step-dim)	•	luminaire part to be colored (F5)		protection class I, protection insulation
<u></u>	included or excluded LED driver/transformer/ control gear	•	color of 3-circuit adaptor		protection class II, protection insulation
8	separately switchable	\odot	indirect diffuser	. (1)	ETL Certified to UL and CSA Standards
9	sensor	O	direct diffuser	շ (Մ) տ	UL Certified to UL and CSA Standards
	remote control	1	ball-proof (upon request)	(1)	CSA Certified to UL and CSA Standards
J	available upon request	0	accessory	Z)	Certified for North American Standards

IP RATING

IP20	protected against ingress of solid bodies greater than 12.5mm (finger)
IP33	protected against ingress of solid bodies greater than 2.5mm protected against sprays of water up to 60 degrees from the vertical (rain)
IP40	protected against ingress of solid bodies greater than 1mm (wire) no protection against the ingress of moisture
IP43	protected against ingress of solid bodies greater than 1mm (wire) protected against sprays of water up to 60 degrees from the vertical (rain)
IP44	protected against ingress of solid bodies greater than 1mm (wire) protected against water splashed from all directions
IP54	protected against limited ingress of dust (wet rooms/covered outdoor areas) protected against water splashed from all directions
IP65	protected against ingress of dust protected against jets of water
IP66	protected against ingress of dust protected against powerful jets of water or heavy seas
IP67	protected against ingress of dust protected against immersion of water between 15cm - 1m for 30 minutes
IP68	protected against ingress of dust protected against immersion of water under pressure for long periods

IK RATING

above the surface)

IK02	above the surface)
IK03	protected against 0.35 joules impact (equivalent to 0.25kg mass dropped from 140mm above the surface)
IK04	protected against 0.5 joules impact (equivalent to 0.25kg mass dropped from 200mm above the surface)
IK05	protected against 0.7 joules impact (equivalent to 0.25kg mass dropped from 280mm above the surface)
IKO6	protected against 1 joules impact (equivalent to 0.25kg mass dropped from 400mm above the surface)
IK07	protected against 2 joules impact (equivalent to 0.5kg mass dropped from 400mm above the surface) $$
IKOB	protected against 5 joules impact (equivalent to 1.7kg mass dropped from 300mm above the surface) $$
IK09	protected against 10 joules impact (equivalent to 5.0kg mass dropped from 200mm above the surface)

protected against 20 joules impact (equivalent to 5.0kg mass dropped from 400mm above the surface)

protected against 0.14 joules impact (equivalent to 0.25kg mass dropped from 56mm

protected against 0.2 joules impact (equivalent to 0.25kg mass dropped from 80mm